

BrightLink® 436Wi Interactive WXGA 3LCD Projector



Interactivity wherever you go with this portable short-throw projector.

3x Brighter Colors¹, and reliable performance — 3LCD, 3-chip technology

One measurement of brightness is not enough — look for both high color brightness and high white brightness. The BrightLink 436Wi has:

Color Brightness/Interactive Color Brightness: 3000 lumens²

White Brightness/Interactive White Brightness: 3000 lumens²

Built-in interactivity — powerful projector and pen combination provides a complete interactive solution without the need for expensive electronic whiteboards

PC-free annotations built in — write on projected images from your iPad®/iPod®, Android™ document camera, Blu-ray® player or any source you can connect to the projector; write directly on ordinary whiteboards, PC-free³

Dual pen support — allows two users to annotate simultaneously, anywhere on the surface on which the image is projected (includes one pen; second pen sold separately)



BrightLink® 436Wi Interactive WXGA 3LCD Projector

Interactivity wherever you go with this portable short-throw projector.

The high-performance BrightLink 436Wi network-ready, short-throw projector and interactive pen integrate interactive functions into one machine without the constraints or expense of an interactive whiteboard. Share content from many sources (iPads, tablets, smartphones, document cameras and more), then annotate directly on projected images — no PC required³. Two users can write simultaneously with dual pen support. Mount BrightLink 436Wi on a wall or set it on a table or desk. This portable projector can be taken from room to room. Setup is easy with auto calibration and no PC driver to install. The projector features HDMI connectivity, a built-in 16 W speaker and microphone jack. Get brilliant image quality and interactivity with the BrightLink 436Wi, from the #1 selling projector company.

3x Brighter Colors with Epson¹

Brilliant image quality requires high color brightness (color light output), and Epson® 3LCD projectors have 3x Brighter Colors than leading competitive projectors¹.

One brightness measurement (lumens) is not enough. A projector's specification needs to show both high color brightness and high white brightness. If color brightness is lower than white brightness, images may be dark, dull and lose detail. If not provided, be sure to ask for a projector's color brightness specification.



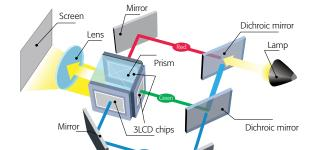




3LCD — The #1 projection technology in the world

- All 3LCD projectors have both high color brightness and high white brightness
- All 3LCD projectors have 3 chips
- 25% lower power consumption for lower energy costs⁴
- 20 years of road-tested reliability







High color brightness and high white brightness



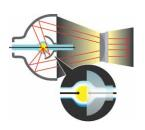
EPSON



Color brightness significantly lower than white brightness

Actual photograph of side by side projected images from an identical signal source. Price, resolution and white brightness are similar for both projectors (Epson 3LCD and 1-chip DLP competitor). Both projectors are set to their brightest mode.

Long-life lamp that's easy and affordable to replace



3LCD, 3-chip technology -

This high-efficiency E-TORL® lamp lasts up to 4000 hours in Normal Mode and up to 6000 hours in ECO Mode⁵, at a replacement cost that is incredibly affordable. It can be replaced quickly and easily, without having to uninstall the projector from the wall.

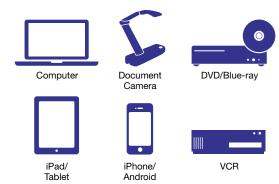
Mirro

The best-selling projectors in the world

Built with image quality and reliability in mind, Epson projectors enhance communication and inspire collaboration, while offering a low cost of ownership. From long-throw projectors designed for traditional educational settings to ultra-short-throw and all-in-one solutions built for progressive classrooms, Epson has the model made for you.



PC-free — switch sources and keep writing



Increase the value and utilization of your multimedia devices. Use built-in annotation tools, or connect via a wired or wireless³ LAN to unlock powerful new features. Annotate, from an iPad/iPhone®/iPod touch®, Android³, DVD/Blu-ray player or document camera. Teachers are free to connect existing resources already in their environment, while inviting students up to engage directly with the content. You can even annotate without any device at all; use the built-in tools, PC-free³.

Interactivity built for two — dual pen support

Now two users can work simultaneously, or independently, with dual pen support and Epson's Easy Interactive Tools (EIT2) Software. Students can work together seamlessly to share ideas and information. (One pen included; additional pen and pen extension sold separately.)



Short-throw vs. long-throw distance

BrightLink's short-throw projector design eliminates many of the common problems of interactive systems, such as shadowing and eye glare. With an incredibly efficient 0.48" throw ratio, BrightLink 436Wi allows you to project extra-large interactive images up to 116" with the projector 48" away from the image surface.

Long-throw projector



BrightLink 436Wi short-throw projector



Significant reduction in shadow interference


Mount on a wall or take with you wherever you go



Do more, all with one versatile projector. The BrightLink 436Wi offers the flexibility you need for interactive solutions virtually anywhere. Place it on a table or desktop and take this portable projector from one venue to the next. Or, permanently install it using the optional wall mount, for brilliant presentations with reduced shadowing. Just calibrate the projector one time, and you're ready for all your future presentations. Whether you mount the BrightLink 436Wi to a wall or project from a tabletop, you can instantly transform any wall into an interactive learning surface.

Ultra-flexible interactivity with versatility

While interactive whiteboards are limited to a predetermined height and width, BrightLink has no such constraints. Set the size of the interactive area to fit your available space, from 53" – 116" diagonally. Use one type of hardware to fit in various types of spaces, and reduce the complexity and cost of managing and maintaining multiple types of equipment.



2x more active area than typical 7" board (4:3 aspect ratio); 77% more than typical 87" board (16:10 aspect ratio).

Ultra versatile

The BrightLink 436Wi works on almost any surface — an existing whiteboard, a flat wall or a chalkboard with dry-erase paint. Interactive capabilities are built into the projector and not into a board; almost any surface will work. Teachers can keep using their dry-erase boards with the BrightLink projector. Save money by not having to hassle with uninstalling perfectly good boards.







Smooth drywall

Light wood paneling

Standard whiteboard





Foam core board

Painted chalkboard

Epson iProjection™ App



Display, annotate and control content from your iPhone, iPad, iPod touch, or Android with the free Epson iProjection App and any nearby wireless or networked Epson projector. It makes it easy for teachers to walk around the class and still be able to share engaging content — larger-than-life. The app is easy to use and navigate with intuitive menu options that make it simple to bring your iOS content to the big screen. Find out how to set up your Epson iProjection App and learn more about your projector and device compatibility. To get started, visit epson.com/projectorapp

Easy and intuitive annotation software

BrightLink 436Wi includes Epson's Easy Interactive Tools 2.1 annotation software for computer interactivity. This new, easy-to-learn and easy-to-use toolbar supports dual pen input in both Interactive and Whiteboard modes. Users can select, move and resize objects, as well as annotate and save work directly into Powerpoint presentations. You can also save files in .JPG, .PDF, .BMP, and .PNG file formats. Additionally, EIT2.1 features an on-screen keyboard, magnifying glass, spotlight and shade tool as well as document camera mode for instantly importing live images into interactive lesson plans. Easy Interactive Tools is available for PC and Macintosh® and can be installed on as many computers as you need with no license restrictions.

TeamBoard Draw!®

This feature-rich annotation software is a great way to make interactive activities more engaging. Some of the things you can do with TeamBoard Draw! include:

- Export your file as a JPG, PDF, TIF, PNG, PPT or IWB
- Create digital notes that can be saved and edited
- Record a session
- Add, delete and move pages
- Place and move text and objects
- Use advanced shape and line tools

TeamBoard Draw! is available for Windows® and Mac® and ships in the box with BrightLink. Installation is optional and is not required for interactive functionality if another annotation software program is preferred.

iPad/iPod, Android wireless projection³



Use wireless network projectors to view files, photos and more from your iPad/iPod and Android devices. Use BrightLink's PC-free annotation tool to highlight, draw and make notes on the displayed content.

HDMI for high-definition video and audio

Delivers both audio and brilliant HD video content with just one cable and is compatible with the latest laptops, Blu-ray and media players.



Crestron® RoomView® compatible

BrightLink is also compatible with Crestron RoomView, allowing IT managers (those who have standardized their equipment using this popular platform) to easily monitor and control

network-connected BrightLink projectors via the same software they use currently to monitor all other projectors on their network.





Build confidence with a more comfortable learning curve. Learn a little something today, and try it tomorrow.

Step 1 — Welcome kit

Step 2 — How-to videos

Step 3 — Free weekly webinars (live and archived)

Step 4 — Find new, cool tools

Step 5 — On-site professional development

Sign up at epson.com/eduresources to get interactive usage tips delivered right to you.

Built-in 16 W speaker and microphone input

 Engage your audience with 16 watts of sound — while eliminating the need for the purchase of external speakers



Works with dynamic microphones

- Adjust the volume using the projector remote control
- Audio through if external speakers are wanted

Quick Corner®

This innovative feature allows you to move any of the four corners of an image independently at setup, using the remote control to adjust each corner for a perfectly rectangular picture.

Advanced network connectivity and management capabilities

Unlock the full potential of network-ready BrightLink projectors by attaching to your LAN via a wired or wireless³ connection. Network-connected BrightLink projectors not only allow users to present visual and audio content over the LAN, but also to annotate on network content using BrightLink's instant annotation tools. With EasyMP® Monitor software, IT administrators can configure and monitor the status of their Epson networked projectors, including the remote viewing of power status, lamp hours and temperature/filter conditions.

- 1 Compared to leading 1-chip DLP business and education projectors based on NPD data, July 2011 through June 2012. Color brightness (color light output) measured in accordance with IDMS 15.4. Color brightness will vary depending on usage conditions.
- 2 Color brightness (color light output) and white brightness (white light output) will vary depending on usage conditions. Color light output measured in accordance with IDMS 15.4; white light output measured in accordance with ISO 21118.
- 3 Functionality may vary depending on hardware, application, and/or provider restrictions or limitations. Devices and cables not included.
- 4 Data source: ProjectorCentral.com, Jan. 2012. Average of 1122 shipping models for which the manufacturers provided lumens and total power data, all resolutions and brightness levels. Energy efficiency was measured as wattage per lumen. It was measured for both 3LCD and 1-chip projectors in each of five brightness segments. 3 LCD projectors averaged less required electricity per lumen in each of the five segments.
- 5 Lamp life will vary depending upon mode selected, environmental conditions and usage. Lamp brightness decreases over time.
- 6 Check your owner's manual to determine if a separate wireless LAN module must be purchased separately to enable wireless connection on your Epson projector. Epson projectors can be networked either through the Ethernet port on the projector (check model specifications for availability) or via a wireless connection. Not all Epson projectors are able to be networked. Availability varies depending on model.
- 7 Works only with Epson projectors that support presentation over the network capability.
- 8 See our website for convenient and reasonable recycling options at www.epson.com/recycle
- 9 SmartWay is an innovative partnership of the U.S. Environmental Protection Agency that reduces greenhouse gases and other air pollutants and improves fuel efficiency.

BrightLink 436Wi:

- Built-in 16 W speaker, microphone input, and audio pass-through
- One pen plus rechargeable batteries and battery charger (second pen sold separately)
- Optional pen extension allows all users to reach all areas of the board and minimizes shadowing
- USB, VGA and power cables
- Long-life lamp up to 6000-hour lamp life⁵
- HDMI with HDCP support
- RJ-45 LAN (with included software) and RS-232 connectivity
- Convenient network accessibility display content over the IP network from any networked location
- Message broadcasting broadcast announcements or emergency instructions over the network⁷
- Epson's advanced networking and monitoring software —
 EasyMP Monitor and Epson Network Projection software
- Closed-captioning decoder; additional inputs available to add additional speakers
- USB Plug 'n Play instant setup
- Physical locking capabilities and software/network security settings for added protection
- Full edition TeamBoard Draw! annotation software for Windows and Mac
- BrightLink Welcome Kit end-user guide and DVD, including tutorials; free and easily available
- Service and support you can rely on
- Optional carrying case handy carrying case for taking BrightLink 436Wi wherever you need it

Better Products for a Better Future™

For more information on Epson's environmental programs, go to eco.epson.com

Eco Features

- Energy-efficient 3LCD light engine
- Energy-efficient E-TORL lamp
- Low power consumption of 0.3 W in Standby Mode (network communication off)
- Recyclable product8
- RoHS compliant
- Epson America, Inc. is a SmartWaysM Transport Partner^g





BrightLink® 436Wi **Interactive WXGA 3LCD Projector**

Product Name

BrightLink 436Wi projector

Product Code UPC

V11H536020 0 10343 90385 2

Computer 1/component 2-USB (Type B) Computer 1/component 1 USB (Type A) Wireless LAN Audio 1 Audio 2 **RJ-45** (optional) S-video **HDMI** Video RS-232c Audio R Audio Out Monitor Out Power Microphone Speaker

Specifications

Projection System

Epson 3LCD, 3-chip technology

Projection Method

Front/wall mount

Driving Method

Epson Poly-silicon TFT Active Matrix

Pixel Number

1,024,000 dots (1280 x 800) x 3

Color Brightness

Color Light Output: 3000 lumens

White Brightness²

White Light Output: 3000 lumens Interactive Color Brightness²

Color Light Output: 3000 lumens

Interactive White Brightness²

White Light Output: 3000 lumens

Aspect Ratio

16:10

Native Resolution 1280 x 800 (WXGA)

Resize

640 x 480 (VGA), 800 x 600 (SVGA),

1024 x 768 (XGA), 1152 x 864 (SXGA), 1280 x 960 (SXGA2), 1280 x 1024 (SXGA3),

1366 x 768 (WXGA 60-2), 1440 x 900 (WXGA+),

1400 x 1050 (SXGA+), 1600 x 1200 (UXGA)

Lamp Type

230 W UHE (E-TORL)

Lamp Life⁶

Up to 6000 hours (ECO Mode) Up to 4000 hours (Normal Mode)

Throw Ratio Range

0.48 - 0.65

Size (projected)

53" - 116" without wall mount 68" - 113" with wall mount

Keystone Correction (manual)

Vertical: ± 7 degrees Horizontal: ± 5 degrees

Mac Connectivity

Projector is Mac compatible via USB, DVI to HDMI or VGA adapter (not included)

Contrast Ratio Up to 3000:1

Color Reproduction

16.77 million colors

Projection Lens

Type

Digital zoom/Manual focus

F-number 1.80

Focal Length

6.48 mm **Zoom Ratio**

Digital zoom 1.0 - 1.35

Other

Display Performance

NTSC: 480 lines PAL: 576 lines

(Depends on observation of the

multi-burst pattern)

Enson America, Inc.

3840 Kilroy Airport Way, Long Beach, CA 90806

Other (continued)

Input Signal

NTSC/NTSC4.43/PAL/M-PAL/N-PAL/ PAL60/SECAM

Interfaces

Computer/component video: D-sub 15 pin x 2

S-video: Mini DIN x 1

Composite-video: RCA (Yellow) x 1 Audio in: RCA x 1 (L and R), Mini stereo x 2

USB connector: Type B x 1

(USB display, audio and pen control)

USB connector: Type A x 1

(USB memory/document camera)

HDMI x 1

RJ-45 x 1

Serial: RS-232c x 1

Monitor out: D-sub 15 pin x 1 Audio out: Mini stereo x 1

Microphone: Mini stereo x 1

. Wireless LAN USB port: 802.11 b/g/n

Speaker

16 W mono

Operating Temperature 41 ° to 95 °F (5 ° to 35 °C)

Power Supply Voltage

100 – 240 V ±10%, 50/60 Hz **Power Consumption**

344 W (Normal Mode)

254 W (ECO Mode)

6.80 W (Communication On) 0.28 W (Communication Off)

Fan Noise

37 dB (Normal Mode)

29 dB (ECO Mode)

Security

Kensington® security lock port, padlock and security cable hole, password protect function

Interactive Specifications

Interactive Area

68" to 113" diagonal (16:10, WXGA) wall mounted; 53" to 116" without mount

Interactive Modes

Computer interactivity/input: Interactive and

Whiteboard modes. Dual user

PC-free annotations **Calibration Method**

Automatic or Manual

System compatibility:

Epson Easy Interactive Driver Windows® and Linux: no driver required

Macintosh: Mac OS® X 10.3.9, 10.4.x, 10.5.x, 10.6.x, 10.7.x, 10.8.x (Included in the box. Also

available for unlimited download at Epson.com support page)

Input device: digital pen Number of pens included: one

Technology: infrared, 940 nm Pen functions: mouse functions (left and

right click), electronic pen, LED battery status indicator

Pen specifications: Size: 6.5" L x .98" W

Weight: 1.2 oz

Epson Canada Limited 185 Renfrew Drive, Markham, Ontario L3R 6G3 www.epson.com www.epson.ca

Interactive Specifications (continued)

Power: AA battery, rechargeable Compatible battery types: SANYO eneloop®: HR-3UTG/HR-3UTGA (eneloop batteries and charger included, eneloop is a registered trademark of Sanyo Electronic Co., Ltd.), Manganese dry cell, alkaline dry cell

PC-free Annotations

PC free annotation tools: Yes PC-free annotation sources3 (devices not included): document cameras, DVD/Blu-Ray player, iPod/iPad devices

Requirements for Computer Interactivity Connection to the computer: USB

Interactive Software

Easy Interactive Tools Compatibility

Epson Easy Interactive Tools for Windows/ Macintosh (available for unlimited download at Epson.com support page)

System compatibility:

Microsoft Windows XP SP2, Windows XP SP3 (Home Edition/Professional), Windows Vista®* Windows Vista SP1*, Windows Vista SP2* (All editions except for Starter), Windows 7** Windows 7 SP1** (All editions except for Starter). Windows 8

Macintosh OS X 10.4.x, Mac OS X 10.5.x, Mac OS X 10.6.x, Mac OS X 10.7.x, Mac OS X 10.8.x *32-bit version only

** 32-bit and 64-bit version

TeamBoard Draw! Compatibility

TeamBoard Drawl.

Windows XP SP3 (32-bit), Windows Vista (32- or 64-bit), Windows 7 (32- or 64-bit), Quicktime player and Flash player installed Macintosh Intel Mac OS X 10.5x or later

Dimensions (W x D x H)

Including feet: 13.6" x 11.7" x 6.2" Excluding feet: 13.6" x 11.7" x 4.1" Weight: 9.1 lb

Remote Control

Features

Source search, video, LAN, computer, USB, power, aspect, color mode, volume, e-zoom, A/V mute, freeze, menu, page up and down, help, auto, mouse functions, user, esc, Pen mode

Operating Angle

Right/left: 30 degrees Upper/lower: 10 to 70 degrees

Operating Distance 19.7 ft (6 m)

Support

The Epson ConnectionSM

Pre-sales support U.S. and Canada 800-463-7766

Internet websites www.epson.com

Service Programs

Two-year projector limited warranty, Epson Road Service program, PrivateLine® dedicated toll-free support (U.S. and Canada only) and 90-day limited lamp warranty

What's in the Box

BrightLink 436Wi projector, interactive pen A (orange), USB cable, Easy Interactive software, user's guide CD, rechargeable batteries and charger, TeamBoard Draw! CD, quick setup guide, power cord, computer cable (VGA), projector remote control, batteries, user manual CD, projector software CD, Quick Setup Sheet, PrivateLine support card, password protection sticker and lens cover, Welcome Kit

Accessory Part Numbers

V13H010L61 Genuine Epson lamp Replacement air filter V13H134A36 Interactive pen A (orange) V12H522001 Interactive pen B (blue) V12H523001 Short-throw wall mount (ELPMB27) V12H002Z27 PowerLite® Pilot™ (ELPC801) V12H443020 Active speakers (ELPSP02) V12H467020 Wireless pendant microphone (ELPMC02) V12H4430M2

Wireless 802.11b/g/n LAN unit V12H418P12

Quick wireless connection USB key (ELPAP09) Epson DC-11 document camera (ELPDC11) Epson DC-20 document camera

Soft carrying case Interactive pen extension 16' USB extension cable Universal projector ceiling mount

(ELPAP07)

Adjustable suspended ceiling channel kit False ceiling plate kit Structural round ceiling plate kit Adjustable extension column

(pipe) 8" - 11" Component to VGA cable Kensington security lock 90" whitehoard

96" whitehoard

ELMPMBP01 ELMPMBP02 ELMPMBP03

ELMPMBC01

V12H005M09

V12H377020

V12H500020

V12H001K66

V12H590001

V12H525001

ELMPMBPJF

ELPKC19 FI PSI 01 V12H468002 V12H468001